

Annual Report 2018–2019

Burwood . Burwood Heights . Croydon . Croydon Park . Enfield . Strathfield

Table of contents

Introduction

Message from the Message from the Our Councillors Burwood 2030: How to read the Community vision Population demo

Section One:

Community and Leadership and i Healthy and sus Planning and inf Vibrant city and The Disability Inf Financial perform

Section Two: Statutory reporting 29

Acknowledgment of Country

Burwood Council acknowledges the Wangal Clan of the Eora Nation, the traditional custodians of the lands in which the Burwood local government area is located. We pay our respects to their elders past, present and emerging. We acknowledge and respect their cultural heritage, beliefs and ongoing relationship with the land.

	2
he Mayor	2
he Acting General Manager	3
	4
The framework	5
Annual Report	5
on	6
ographics	7
Our achievements	9
llifestyle	10
innovation	12
tainable environment	18
rastructure	20
villages	22
clusion Action Plan	24
mance	25
	20

Message from the Mayor

I am pleased to present Council's Annual Report for 2018-2019. We delivered some significant projects in what was a productive 12 months, including infrastructure that will benefit generations to come.

The beautification of our town centres, and upgrades to our parks and playgrounds, were just some of the projects delivered.

Our town centres are popular meeting places, and provide business and employment opportunities. Council has installed new plants, lighting, footpaths, fencing, seating and more to ensure these areas remain attractive.

Another considerable project was the Burwood Park Community Centre. This venue allows groups more opportunity to enjoy meetings, education and performances in their own neighbourhood.

I was also pleased to see improvements to Henley Park. Council provided two new playgrounds with shade structures, flying foxes, exercise equipment and a giant chessboard. Our cricketers have enjoyed the new pitch and practice nets, which were also provided.

Council approved the masterplan for Enfield Aquatic Centre, which means exciting times ahead. Our consultation, planning and design will provide an

additional indoor pool, and improvements throughout the centre, which will help many of our residents learn to swim.

We held successful events such as the Lunar New Year Carnival and Burwood Art Prize, and celebrated our cultural and artistic communities. These events continue to foster understanding of different cultures, and showcase our creative talents.

Council recently unveiled a new brand identity which better reflects our thriving, multicultural community. Our residents helped devise this look, which should attract additional investment and opportunities.

I would like to thank councillors and staff for their hard work in achieving these results. We have a great relationship, and I look forward to us all making Burwood an even better place to live over the next 12 months.

Cr John Faker Mayor of Burwood

Message from the **Acting General Manager**

Burwood continues to attract people who want to raise a family here and enjoy our precious natural environment and multicultural community.

Businesspeople want to capitalise on Burwood's convenient location and vibrant town centres.

To meet this demand, Council in the 2018–2019 financial year delivered one of its most comprehensive capital works programs in recent memory. This was partly due to our employees' success in securing government grants in recent years. Council invested more than \$14 million in assets and infrastructure as a result.

We continue to place strong focus on our financial sustainability with a \$11.37 million surplus net, which is earmarked for significant upgrades to Council facilities next year.

There is more work to do, and Council is evolving and exploring new ways to meet the demands of our growing community.

We have made a concerted effort to improve dialogue with business and emerging community groups. Burwood is a diverse community, and the better we understand its needs, the better we can serve it.

We are frequently reviewing how we can make the experience of dealing with Council easier for residents and customers and we are striving to provide outstanding service at every contact point.

Finally, we have taken a proactive approach to strategic partnerships and dialogue with neighbouring councils and key State and Federal Government agencies, so as to ensure our policies and directions do not operate in isolation.

On behalf of the Executive Team I would like to thank the Mayor and councillors for their guidance and cooperation, and our staff for their tireless efforts over the last twelve months.

I look forward to another year of innovation and partnership with our community.

Tommaso Briscese

Acting General Manager

THE CURRENT COUNCIL

Our Councillors

The current Council was elected in September 2017.

The Councillors have been elected to represent the local community and deliver its long term vision for Burwood.

A well connected, innovative, sustainable and safe community that embraces and celebrates its diversity.



Cr John Faker Mayor of Burwood



Cr Lesley Furneaux-Cook Deputy Mayor



Cr Ernest Chan Councillor



Cr Heather Crichton Councillor

Local councils in NSW are required by legislation to work with their communities to develop a long term plan for the social, environmental and economic health, sustainability and prosperity of their areas. Three layers of plans are required under this Integrated Planning model- the 20 year Community Strategic Plan, 4 year Delivery Program and annual Operational Plan. The Annual Report is the key reporting mechanism for these plans.






Cr Joseph **Del Duca** Councillor

Cr Raj Dixit

Councillor



Cr George Mannah Councillor

How to read the Annual Report

The Annual Report outlines Council's key achievements and statutory responsibilities from 1 July 2018 to 30 June 2019. It is divided into two sections.

SECTION 1 / OUR ACHIEVEMENTS

This section highlights Council's achievements against objectives in the Operational Plan and Budget 2018–2019. It also provides a summary of Council's financial performance throughout the financial year.

Burwood 2030: The framework

SECTION 2 / STATUTORY REPORTING

This section includes reporting requirements prescribed by the Local Government Act 1993 and the Local Government (General) Regulation 2005. This includes a summary of Council's legal proceedings, details of contracts awarded by Council, financial assistance contributions to the community and information relating to the Government Information (Public Access) Act 2009 (NSW).

BURWOOD 2030:

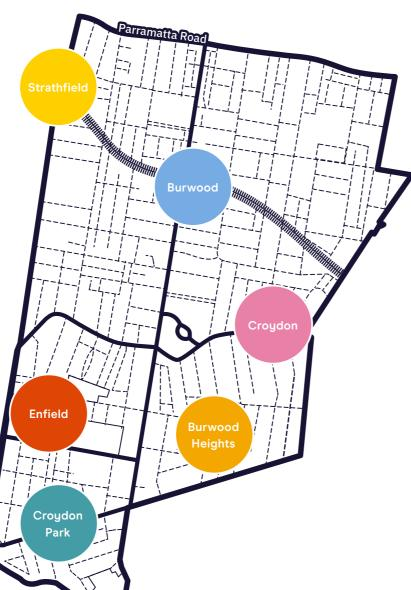
Our community's vision

A well connected, innovative, sustainable and safe community that embraces and celebrates its diversity.

Our Burwood is a melting pot of culture with a thriving business and retail centre surrounded by historic villages each with their own district character and charm, including Burwood Heights, Croydon, Croydon Park, Enfield and Strathfield.

The quality of life residents enjoy, the central location, local schools and excellent transport infrastructure have made Burwood an attractive destination for people to live, work and visit.

As a major strategic and geographic centre, Burwood will strengthen its role in central Sydney over the next 10 years by providing a mix of higher skilled jobs and a diverse mix of housing.



One quarter of the population is in their twenties (15% for Greater Sydney)



Population density 55.8 persons/ha (12.4 p/ha in the urban areas of Greater Sydney)

Key ways our population differs from the average for **Greater Sydney**

10% of households are group households (4.5% in Greater Sydney)

63.6% speak a language other than English at home (35.8% for Greater Sydney) Mandarin (28.9%) and Cantonese (20.3%) are the two most popular languages spoken at home (7.6% and 4.7% in Greater Sydney)

Burwood Council



Population: 39,886 (Estimated Resident Population 2018)



60.2% of dwellings are medium or high density (44% in Greater Sydney)



57% born overseas (36.7% for Greater Sydney)

See an

SECTION ONE: OUR ACHIEVEMENTS

This Annual Report highlights Council's key achievements for the 2018–2019 year. Full and detailed reports against each strategic goal in Council's Operational Plan can be found in the Half Yearly Reports on Council's website.

The Burwood2030 Community Strategic Plan identifies five themes. The Operational Plan identifies the actions that Council will undertake to support these themes and their strategic goals.

All formation of the

The Milestones included here are key markers of achievement in 2018-2019.

Back to Content

8 Annual Report 2018–2019



. . .

SECTION ONE / OUR ACHIEVEMENTS

1. Community and lifestyle

COMMUNITY STRATEGIC PLAN GOALS

- 1.1 / High quality facilities, services and initiatives to meet the diverse needs of the community
- 1.2 / A well informed, supported and engaged community
- 1.3 / A safe community for residents, workers and visitors

R

1.4 / A proud and inclusive community that celebrates diversity

137 volunteers

recruited for the **Burwood community**

growing at 5% Our growing library service

19,000 library members half of Burwood's population - borrowed 200,000 items (average of 10.5 items)

600,000+ visits made to the library.

Social media use

each year



1000+ library items added in 4 community languages

Highlights

Planning for open space supports ongoing improvements

- A \$330,000 grant won in 2018–2019 will provide an innovative obstacle course fitness structure for youth in Grant Park.
- Enfield Aquatic Centre upgrade on track with submission of the Stage 2 Masterplan Development Application in December 2018.
- Masterplans were prepared for Henley Park and Blair Park upgrades. Henley Park already has new cricket facilities, 13 new sports fields and lighting towers, solar lighting for pathways and 5 new picnic shelters.

Our community changes and so do our services

· Adaptation to change in community profile including provision of information and services in community languages.

Partnerships are good value

- · Aged care specific information sessions for culturally and linguistically diverse (CALD) in collaboration with state-wide peak bodies.
- National Speak My Language Program sessions in collaboration with the Ethnic Communities Council NSW.
- Aged care consultations in collaboration with Inner West and Canada Bay Councils.

10 Annual Report 2018-2019 Back to Contents

2000 participants

in Learn to

Swim Programs

300+ library

community programs

with almost 9000 participants

Burwood Council

NKS BE UNTO COD WHO GA

In 2018–2019 Burwood was the first Council in NSW to launch a WeChat account – followers growing at 5% every

Milestone:

six months

Nelle

Milestone:

New visual identity for Burwood, developed after extensive consultation.



Milestone:

Awareness of Australian history promoted through the Australia Day event, the 2019 Anzac **Commemorative Service** and the Sandakan Memorial Service.



Milestone:

All works in the Wangal Park Masterplan completed.

SECTION ONE / OUR ACHIEVEMENTS

2. Leadership and innovation

We strive for community leadership that fosters our community values and celebrates our culture, diversity and heritage. This encourages greater participation and engagement in decision making processes involving people in local activities and programs. Burwood's leaders include our elected representatives and leaders in our business, volunteer, spiritual and environmental community. Leadership and innovation focus on thinking outside the square to resolve challenges and strive to be a leading community in economic prosperity, environmental sustainability and social responsibility.

COMMUNITY STRATEGIC PLAN GOALS

- 2.1 / Community confidence in Council's decision making
- 2.2 / Strong partnerships to benefit the community
- 2.3 / Financial sustainability and organisational effectiveness
- 2.4 / Efficient and innovative customer focused services
- 2.5 / Leaders in the Local Government sector



Proactive Building Site Enforcement has delivered better compliance at sites with

\$700,000+ in fines

issued in 2018-2019

Council has achieved continual comparable market rental across its leased properties. The assets are regularly maintained for

community use.

13,100 + inquiries actioned

in 2018-2019



Resourcing Strategy including the Workforce Plan, Asset Management Plan and Long Term Financial Plan were adopted by council in February 2019. The purpose of the Resourcing Strategy is to demonstrate to the community that Council has committed sufficient resources, time, money, assets and people to deliver the community's vision and aspirations for Burwood.

Highlights

Opportunities for residents and Mayor to talk about what matters

• Eight street meetings with the Mayor were held involving more than 110 residents

Council's assets support our financial future

· Property Strategy review to assist Council in working towards financial sustainability

Special Rate Variation (SRV) approved by the Independent Pricing and Regulatory Tribunal (IPART). Council consulted widely on Funding Our Future using a broad range of innovative and traditional engagement methods to inform Council's successful application for a SRV 2% above the rate peg over 4 years to further reduce the drainage Infrastructure backlog.



Milestone:

Transparent process for purchasing and procurement set in place with a Tendering Manual and comprehensive Corporate Practice.



Milestone:

Investment Strategy has been developed. Invested funds have been receiving returns above the Reserve Bank of Australia official rate.

STORE & THE LAW

Major infrastructure projects

BURWOOD	COMPLETED	COMMENCED
New Burwood Community Centre at Burwood Park	 Image: A set of the set of the	
Sanders Reserve playground upgrade		 Image: A second s
Landmark Trees planted: 2 at Burwood Park and 1 at Woodstock Park	 Image: A second s	
Burwood CBD:		
Installation of new traffic island at Railway Crescent intersection with Burwood Rd	×	
Cherry Blossom trees planted and Installation of 24 planter boxes	 Image: A second s	
Glass pedestrian fencing along Burwood Rd	 Image: A second s	
Palm tree lighting in Railway Pde		 Image: A set of the set of the
George St – Marmaduke St to Burwood Rd stormwater and footpath upgrade		 Image: A second s
Drainage, kerb gutter, footpath and/or road resurfacing works:		
Nicholson St		 Image: A second s
Clarence Street		×
Seale Street		1
Pilchers Lane		1
Ethel St		1
Neich Parade	 Image: A second s	
Waimea St		1
Tahlee St		×
Eurella St		 Image: A set of the set of the
Fitzroy St		 Image: A set of the set of the
Hornsey St		 Image: A second s
Oxford St		 Image: A set of the set of the
Quandong Ave		×
Faunce Street		 Image: A set of the set of the

CROYDON	COMPLETED	COMMENCED
Blair Park Upgrade		 Image: A second s
New under shop awning lighting along Georges River Rd	 Image: A second s	
Beautification works on The Strand at Croydon Shopping Centre	1	
Drainage, kerb gutter, footpath and/or road resurfacing works:		
Blair Ave	 Image: A second s	
Acton St	×	
Boundary St		 Image: A second s
Young St		 Image: A second s
Fitzroy St	 Image: A second s	
Arthur St		 Image: A second s
Badminton Rd		 Image: A second s
Chelmsford Ave	✓	
Cheltenham Rd		
Cross St	×	
Croydon Ave	×	
Lucas Rd		 Image: A second s
Paisley Rd		 Image: A set of the set of the
Robinson St		 Image: A second s
Webb St		✓
CROYDON PARK	COMPLETED	COMMENCE
Drainage, kerb gutter, footpath and/or road resurfacing works:		
Blenheim St		~
Tavistock St		 Image: A second s

Lancelot St Blenheim St Brighton St Parkhill St Tangarra St Violet St

Coronation Pde

🖌 🗸
🖌 🗸 🗸
🖌 🗸 🗸
🖌 🗸 🗸
A
 Image: A set of the set of the

ENFIELD	COMPLETED	COMMENCED
Enfield Aquatic Centre new foyer	✓	
Kerb and gutter reconstruction at King St	1	
Henley Park:		
Installation of additional new solar lighting along walking track	 Image: A second s	
Replacement of 5 picnic shelters	1	
New cricket pitch on western field	1	
New sports field flood lighting	1	
New awning at Henley Park Amenities Building	1	
New double flying fox installed	1	
Upgrade of cricket practice pitch	1	
Exercise equipment replacement and upgrade		 Image: A second s
Footpath upgrades:		
Tangarra St	✓	
Coronation Pde		 Image: A second s
Liverpool Rd		 Image: A second s
Llangollan Ave		✓
Mitchell St		 Image: A second s

STRATHFIELD	COMPLETED	COMMENCED
Footpath upgrade at The Boulevarde		 ✓
Road stabilisation and installation of two new raised thresholds in Everton Rd		 Image: A second s
Stormwater Upgrade Wentworth Rd at Cooper St		1
BURWOOD HEIGHTS	COMPLETED	COMMENCED

Raised pedestrian crossing and 2 raised thresholds at Arthur St

Leadership and innovation focus on thinking outside the square to resolve challenges and strive to be a leading community in economic prosperity, environmental sustainability and social responsibility.

1

Burwood Council



SECTION ONE / OUR ACHIEVEMENTS

Burwood Counc

3. Healthy and sustainable environment

We all have a role to play in protecting our environment and taking responsibility for preserving our natural resources for future generations. Protection of our natural resources and assets including parks, trees, open green spaces is key. Together with ensuring that our impact on the environment is reduced so that we continue to live in a clean and sustainable environment.

Ħ

Nearly 150,000 people

visited Enfield Aquatic

Centre in 2018-2019 -

22% more users

than in 2017-2018.

COMMUNITY STRATEGIC PLAN GOALS

- 3.1 / Enhanced green and open spaces, and streetscapes
- 3.2 / Sustainable waste management practices
- 3.3 / Community education on sustainable practices
- 3.4 / Leadership in environmental sustainability
- 3.5 / Public health and welfare

1 P Over 1200 tonnes

of kerbside material collected: 63% waste, 18% recyclables and 19% green waste.

905 lights

95% of council's local road street lighting inventory now replaced with LED lights

One third of Burwood's

91 km road network is swept every week. This has contributed to a reduction in instances of flooding.

470+ scheduled maintenance jobs were completed as well as 1600 customer requests relating to maintenance.

64 presentations to over 1,850 primary school students on composting and

recycling.

Milestone:

The Draft Local Strategic Planning

Highlights

Shopping trolley hazard reduced

• Over 700 unattended shopping trolleys in dangerous locations such as roadways, obstructing walkways or public access ways impounded in response to residents' concerns. Council is running a public education campaign highlighting that it's an offence to leave trolleys in public places, with fines exceeding \$200.

Technology helps us reduce waste

 Waste App launched providing information about waste and recycling services. The Waste App and Council's website supported the on-going partnership with the NSW Environment Protection Authority and the Love Food Hate Waste program. The program helps residents to avoid food waste, save time and money and reduce their environmental impact by planning better, shopping smarter and storing food effectively.

Henley Park - a great place for active sport and recreation

• Henley Park upgrade is continuing including new sports field floodlighting, solar lights along the walking track, picnic shelters, cricket practice nets, double flying fox and a new awning next to amenities building. In 2018–2019 the NSW Government announced \$2.6 million funding for further upgrades including sports field lighting, drainage and turf, a Futsal pitch and refurbished amenities.



More trees helping to control temperature

• A strategy is being developed to increase the overall tree canopy and reduce the overall temperature of the environment. Funds have been allocated to plant 500 trees in 2019-2020.

Parks accessible for all

• All Council's parks are designed to be accessible by people living with an impairment or disability. New playgrounds at Sanders Reserve and Henley Park are fully accessible.

Partnerships provide good value

- A comprehensive regional waste strategy is being developed in partnership with other councils in the Southern Sydney Regional Organisation of Councils. It will develop a suite of initiatives that will encourage and promote resource recovery and waste diversion supported with funding from the NSW EPA as part of the Better Waste Recycling Fund program.
- Free collection and rehousing of unwanted furniture in partnership with The Bower.
- Partnership with Clothing Cleanup to allow residents to donate unwanted clothing, accessories and manchester, preventing textiles in good condition reaching the landfill.

for electronic waste (e-waste) at the Council Operation Centre with nearly 15 tonnes collected

370+ inspections

of registered premises such as food outlets and cooling towers with 45 notices issued

10 Burwood Local

Planning Panel

meetings were held.

Minutes published within

two working days.

SECTION ONE / OUR ACHIEVEMENTS

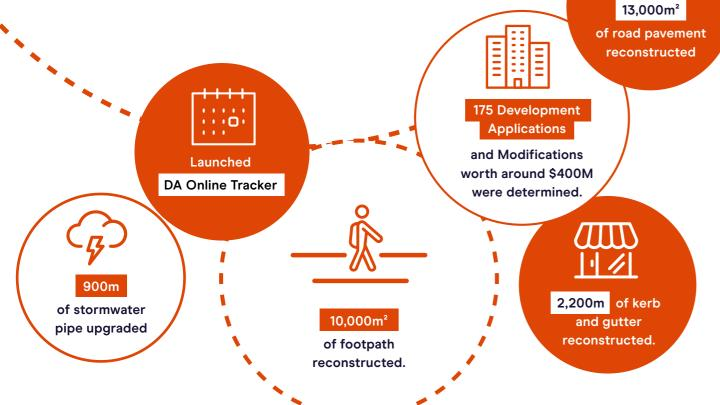
4. Planning and infrastructure

Our growing population requires planning for services and infrastructure to meet their needs. Transport that connects services and people plays a key role in the liveability and sustainability of our area.

Neighbourhoods should feel safe, look good and work for our community.

COMMUNITY STRATEGIC PLAN GOALS

- 4.1 / Effective traffic and parking management strategies
- 4.2 / Connected and accessible infrastructure
- 4.3 / Burwood's existing heritage integrated with high quality urban design
- 4.4 / Participate in regional planning and infrastructure projects to ensure the best outcomes for the community
- 4.5 / Customer focused process for development services



Highlights

Linked up cycleways

 Three new cycleways to link the Parramatta Road corridor to Burwood Park and Wangal Park will be built supported by grant funding from the NSW Government's Parramatta Road Urban Amenity Improvement Program. The first link along Neich Parade is already complete.

Road safety is paramount

 Four blackspots in Burwood's road network will be improved with projects in Weldon Street, Paisley Road/Reed Street, Burwood Road/Nicolson Street/ Ethel Street and Woodside Avenue/Conder Street supported by NSW Government funding.

Burwood CBD is good for walking

 Burwood CBD continues to be redeveloped providing opportunities for more pedestrian only walkways. A walkway links Clarendon Place to Wynne Avenue and will continue as part of the current Burwood Grand development linking Wynne Avenue to Conder Street. 71 Burwood Road, Burwood 9745 3998

Burwood Council

SECTION ONE / OUR ACHIEVEMENTS

5. Vibrant city & villages

Burwood is characterised by a vibrant CBD and several business and shopping precincts supported by a strong network of services. Burwood's strategic status supports the businesses and services that contribute to the wider Burwood economy. It attracts new and diverse organisations and activates our surrounding villages to foster a sense of pride and enhance our local identity.

COMMUNITY STRATEGIC PLAN GOALS

- 5.1 / Maximise Burwood's regional status
- 5.2/ Supported and engaged local businesses
- 5.3 / Enhance and foster the local identity

60

600

62 entries

in the

5.4 / Activate village precincts and preserve the distinct characters of surrounding residential areas

> All main business **Burwood Art Prize** locations patrolled daily by the

Safe and Clean team

 $\overline{\frown}$ WI-FI Internet public access

in the Burwood Library and Community Hub

speed more than doubled

御

Highlights

Town centres to be proud of

- Town Centre Beautification Works Program introduced and master plan drawings prepared
- · Beautification works at Burwood CBD and The Strand
- Under awning lighting at Georges River Rd shopping precinct
- Palm Tree Lighting along Railway Pde upgraded
- · Public Art Strategy adopted and several projects planned

Partnerships provide good value

• Small Business Month seminars and events in partnership with the Commonwealth Bank and NSW Government



Back to Contents

Burwood Counci

Burwood Council

The Disability Inclusion **Action Plan**

It is Council's aim to make Burwood, as the heart of central Sydney, an inclusive and accessible region for everyone. The past year was focused on providing opportunities to enable people with a disability to participate in community life and to raise awareness of disability in the wider community.

HIGHI IGHTS

Celebration and awareness

- For International Day of People with a Disability, Groovability Festival attracted 500 participants with people with a disability performing together with professional artists.
- Celebrate Community Inclusion 2018, an expo showcasing talents and abilities of clients included those who are now gainfully employed or have a small business.
- A Good Life workshop was held twice in 2018 with the aim of drawing in more families who are experiencing difficulties in accessing services.

Strength in partnerships

• Council initiated partnership projects with disability groups such as Ability Links and Ethnic Community Services Cooperative to hold various information sessions for those families/persons who are yet to access services from the National Disability Insurance Scheme (NDIS).

- Council partnered with the Sydney Dance Company for a one-off dance program for adults with mobility restrictions.
- Council partnered with Access Sydney and ran a pick up drop off bus outings program for seniors 60 years and older who are experiencing difficulty using public transport to address the issue of social isolation and mobility.

Creating liveable communities

• All Council facilities are accessible making them highly preferred by groups who have clients with a disability.

SECTION ONE / OUR ACHIEVEMENTS

Tracking **Council's** financial performance

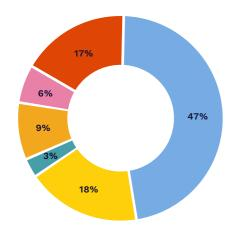
This section outlines Council's year-end financial performance against the adopted budget, including summaries of financial performance across capital -works programs and key service areas throughout the financial year.

Major projects considered in the budget:

- Town Centre Beautification Master Plan
- Enfield Aquatic Centre upgrades
- Parks and playground upgrades
- Ongoing infrastructure and renewal works

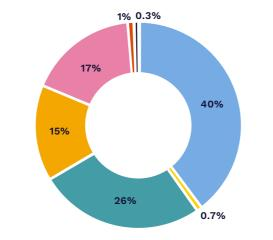
Back to Contents

2018-2019 total income \$60.681 million



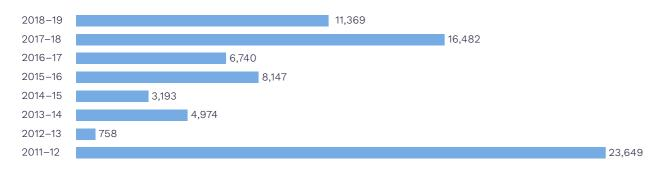
CATEGORY 2018-2019 \$ '000S 28,600 Rates & Annual Charges 11,151 💛 User Charges & Fees Interest & Investment Revenue 1,828 Other Revenue 5,662 Operating Grants & Contributions 3,438 Capital Grants Contributions 10,002 **Total Operating Revenue** 60,681

2018-2019 total expenditure \$49.312 million



CATEGORY	2018-2019\$ '000S
Employment Costs	19,649
Borrowing Costs	345
Materials & Contracts	12,943
Depreciation	7,505
Other Expenses	8,370
Net Losses from the Disposal of Assets	487
 Net Share of Interest in Joint Venture - CivicRisk 	13
Total Operating Expenditure	49,312

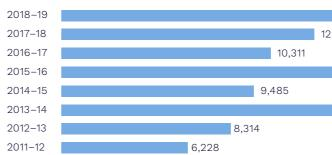
Operating results



Operating result before capital



Capital Expenditure



Grant income received in 2018-2019

0	GRANT
F	inancial Assistance Grants
Ρ	ensioner Rebate Subsidies
L	ocal Infrastructure Renewal Scheme Interest Subsidies
F	amily Leave Subsidy
S	treet Lighting Subsidy
В	Bus Route Subsidy
Ρ	lan of Management Crown Lands
Н	lome and Community Care Development
Н	lome and Community Care Podiatry Services
Н	iome and Community Care Enablement & Training
S	ocial Planning
С	Children & Families
V	olunteer Network & Projects
Y	outh Services & Projects
L	ibrary Per Capita Grant
S	Seniors Program
E	invironment Management - Education
R	Recreational - Wangal Park
R	Recreational - Blair Park
R	Recreational - Grant Park
R	Recreational - Henley Park
R	Roads and Maritime Services Road Safety Projects
R	loads and Maritime Services Road - Blackspot
R	Roads and Maritime Services Road Capital Grants
Ρ	arramatta Road Urban Amenity Improvement
L	ibrary Capital Resources Grant

14,009 ,415		
	18,019	
		26,367

A	AMOUNT \$
	1,152,183
	224,222
	32,941
	20,163
	80,000
	31,736
	30,000
	151,394
	637,165
	66,533
	20,104
	50,896
	119,630
	49,024
	84,314
	1,200
	78,652
	49,743
	691,514
	264,257
	2,765,000 55,581
	148,000
	123,000
	321,793
	15,000
	7,264,045

Key Financial Performance Measures

In 2018–2019 Council continued to meet or exceed benchmarks for the NSW Office of Local Government's key financial performance indicators. This is a clear indication of the financial health of Burwood Council.

MEASURE	WHAT THIS MEANS	BENCHMARK	2018-2019 RESULT
Operating performance ratio	This ratio measures Council's achievement of containing operating expenditure within operating revenue.	above 0%	3.38 %
Own source operating revenue ratio	This ratio measures fiscal flexibility. A lower result indicates a higher reliance on external funding sources.	above 60%	77.42%
Unrestricted current ratio	This ratio assesses the adequacy of working capital and its ability to satisfy obligations in the short term for the unrestricted activities of Council.	above 1.5×	4.67 X
Debt service cover ratio	This ratio measures the availability of operating cash to service debt	above 2×	10.16 X
Rates, annual charges, interest and extra charges outstanding percentage	This ratio is used to assess the impact of uncollected rates and annual charges on Council's liquidity and the adequacy of recovery efforts	below 5%	2.93 %
Cash expense cover ratio	This ratio indicates the number of months Council can continue paying for its immediate expenses without additional cash inflow.	above 3 months	10.47 months
Buildings and infrastructure renewals ratio	This ratio assesses the rate at which assets are being renewed relative to the rate at which they are depreciating.	>=100%	152.73 %
Asset maintenance ratio	Compares actual and. required annual asset maintenance. A ratio above 100% indicates Council is investing enough funds to stop the infrastructure backlog growing.	>100%	119.68 %

Source for benchmarks: Code of Accounting Practice and Financial Reporting #26

SECTION TWO: **STATUTORY** REPORTING INFORMATION

This section contains reporting requirements prescribed by the Local Government Act 1993 and the Local Government (General) Regulation 2005. This includes a summary of Council's legal proceedings, details of contracts awarded by Council, financial assistance contributions to the community, written off rates and charges, and information relating to the Government Information (Public Access) Act 2009 (NSW).

Councillor Payments and Facilities

During 2018–2019 \$338,319 was spent on fees, expenses and the provision of facilities for Councillors. These were provided in accordance with Council's Councillors' Expenses and Facilities Policy.

MAYOR & COUNCILLORS' FEES	\$
Mayoral Fee	43,150
Councillors' Fees	138,530
Total Fees	181,680

EXPENSES & PROVISION OF FACILITIES FOR MAYOR & COUNCILLORS	
Travelling Expense (Mayoral Vehicle)	18,000
Professional Development, Conferences & Seminars	19,850
Travel Expenses	993
Mayoral Publications (Advertising)	35,212
Mayoral Receptions/Civic Functions	25,538
Grants, Donations	14,182
Telecommunication Expense	4,990
Printing, Stationery & Postage	35,523
Miscellaneous	2,351
TOTAL Expenses	156,639
TOTAL Fees and Expenses	\$338,319

Councillors Professional Development Program activities conducted for the 2018-2019 period

COUNCILLOR	AICD FOUNDATIONS IN DIRECTORSHIP - LOCAL GOVERNMENT NSW LEARNING SOLUTIONS - AUGUST 2018	MEDIA TRAINING - SEPTEMBER 2018	AUSTRALIAN LOCAL GOVERNMENT WOMEN'S ASSOCIATION CONFERENCE - APRIL 2019	NATIONAL GENERAL ASSEMBLY - JUNE 2019	NSW LOCAL GOVERNMENT CONFERENCE - OCTOBER 2018
John Faker (Mayor)		Yes			
Lesley Furneaux- Cook			Yes	Yes	Yes
Heather Crichton	Yes			Yes	
Ernest Chan					Yes
George Mannah				Yes	
Raj Dixit	Yes			Yes	Yes
Joseph Del Duca					
Sub-total	\$6,236.00	\$2,200.00	\$200.00	\$8,406.00	\$2,808.75
Total 2018–2019 \$19,85	0.75				

Total remuneration of the General Manager and senior staff

	SALARY COMPONENT	EMPLOYER SUPER / SALARY SACRIFICE	NON CASH BENEFIT (CAR)	REPORTABLE FBT	NON CASH BENEFIT (LEAVE)
General Manager	\$388,465	\$64,467	\$10,334	\$21,795	\$ -
Acting General Manager	\$22,067	\$2,007	\$975	\$1,443	\$ -
Senior Staff	\$309,129	\$33,872	\$15,965	\$30,456	\$ -
	\$719,661	\$100,346	\$27,274	\$53,694	\$ -

Stormwater Management Services

STORMWATER MANAGEMENT CHARGE	
Levied	\$ 282,000
Spent	\$ 282,000

Drainage works totalling \$282,347 were undertaken at:

- Blair Ave and Acton Street
- Wentworth Road and Cooper Street intersection

Contracts over \$150,000 signed in 2018-2019

CONTRACT NAME	NAME OF CONTRACTOR	TOTAL CONTRACT \$ (EXCLUDING GST)
Burwood Park Community Centre	Michael Camporeale Builders	1,099,480
Domestic Waste Management Collection	Cleanaway	1,799,211
Blair Park Amenities Upgrade and Extension	Every Trade	948,543
Henley Park Sports Field Flood Lighting	Rees Electric	533,940
Civil Works throughout the LGA	Mack Civil Pty Ltd	1,143,091
Civil Works throughout the LGA	Pavelink	241,638
Civil Works throughout the LGA	Ally Civil	2,301,877
Civil Works throughout the LGA	Civeco P/L	2,142,468
Civil Works throughout the LGA	D&M Excavating	1,004,120
Architectural Services Relocation Project	Designinc	187,635
Provision of Legal Services	Matthews Folbigg Lawyers	472,215
	Houston Dearn O'Connor	203,414
Construction of Enfield Aquatic Centre S-2	FDG Architects	212,317

Grants to financially assist others

BURWOOD COMMUNITY GRANTS SCHEME - RECIPIENT ORGANISATION	GRANT \$
Child Abuse Prevention Service	6,000
Milk Crate Theatre	6,000
Metro Assist Ltd	5,000
Summer Hill Family Support (auspiced under Weldon Children's Services)	4,000
Usman Khawaja Foundation Ltd	3,000
The Shepherd Centre - for Deaf Children	1,100
Participate Australia Ltd	1,500
St Merkorious Charity Association Inc.	3,000
The Infants' Home Child & Family Services	1,500
Special Children Services Centre Inc.	2,000
Chinese Australian Services Society Ltd	2,000
Asian Women at Work Inc.	2,400
The Greek Orthodox Parish & Community of Burwood & District	1,500
Dae Hahn Culture School	1,000
Total	\$40,000

Partnerships, co-operatives, joint ventures in which Council participated

Council is a member of both CivicRisk Metro and CivicRisk Mutual which operate on insurance principles, charging annual contributions to cover expected insurance and other costs and returning surplus funds to members from time to time as determined by their respective Boards. Council does not make loans or advances to either joint venture.

Costs and results of legal proceedings

During 2018–2019, Council incurred expenses in the amount of \$805,365 in proceedings taken by, or against it, in accordance with Section 428(e) of the Local Government Act 1993. Details of all legal matters dealt with during 2018–2019 are as follows:

SUBJECT	PROCEEDINGS BY BURWOOD COUNCIL	PROCEEDINGS AGAINST BURWOOD COUNCIL	RESULTS	COSTS \$	COSTS AWARDED / RECOVERED / FINES \$
Legal Proceedings					
DA consent breach - 12 Coronation Parade Enfield		х	Won	5,139	
DA consent breach - 12-16 Boundary Street and 13-17 Grosvenor Street Croydon		х	Won	3,292	9,000
DA consent breach - 194-204 Parramatta Road Croydon		х	Won	1,120	
DA consent breach - 33-39 Georges River Road Croydon Park		Х	Won		10,335
DA consent breach - 37 Nicholson Street Burwood		х	Won	812	
DA consent breach - 79-81 Liverpool Road Burwood		Х	Won		7,000
DA consent breach - 8-12 Wychbury Ave and 7-9 Acton Street Croydon		x	Dismissed	5,423	
Illegal building works - 113-117 Burwood Road Burwood	х		Won	1,684	
Illegal building works - 185 Georges River Road Croydon Park	х		Won	8,416	
Illegal building works - 2 Culdees Road Burwood Heights		х	Ongoing	1,707	
Land & Environment Court - 24 Burleigh Street Burwood		х	Appeal Allowed	9,866	
Land & Environment Court - 269 Georges River Road Croydon Park		х	Ongoing	3,187	
Land & Environment Court - 319- 321 Liverpool Road Strathfield		х	Ongoing	11,667	
Land & Environment Court Appeal - 12 Minna Street Burwood		х	Ongoing	36,191	
Land & Environment Court Appeal - 146-152 Liverpool Road Enfield		х	Appeal Allowed	4,140	
Land & Environment Court Appeal - 21-23 Belmore Street Burwood		х	Appeal Allowed	83,916	

SUBJECT	PROCEEDINGS BY BURWOOD COUNCIL	PROCEEDINGS AGAINST BURWOOD COUNCIL	RESULTS	COSTS \$	COSTS AWARDED / RECOVERED / FINES \$
Land & Environment Court Appeal - 21-23 Gladstone Street Burwood		×	Appeal Allowed	1,938	
Land & Environment Court Appeal - 31 Wyatt Avenue Burwood		x	Appeal Dismissed	22,105	
Land & Environment Court Appeal - 4 George St Burwood		х	Appeal Discontinued	8,910	
Land & Environment Court Appeal - 5 Oxford Street Burwood		x	Appeal Discontinued	42,658	
Land & Environment Court Appeal - 55a-57 Stanley Street Burwood		х	Ongoing	6,530	
Land & Environment Court Appeal - 77 Liverpoool Road Burwood		х	Appeal Allowed	25,148	
Land & Environment Court Appeal - 9-11 Oxford Street and 98 Wenthworth Road Burwood		x	Appeal Allowed	1,193	25,000
Local Court - 19-25 Everton Road Strathfield		х	Ongoing	6,120	
Local Court - 7 Deane Street and 1-3 Marmaduke Street Burwood	х		Ongoing	3,643	36,000
Supreme Court - 13 Appian Way Burwood		х	Ongoing	212,894	
Unlawful use - 10 Daisy Street Croydon Park	х		Ongoing	68,621	
Unlawful use - 185G Burwood Road Burwood	х		Ongoing	148	
Unlawful use - 4/320 Liverpool Road Enfield	х		Orders issued	10,189	
Unlawful use - 45 Cheltenham Road Croydon	Х		Won	15,629	495
Unlawful use - L1, 41 George Street Burwood	Х		Won	6,890	3,500
Works without approval - 1 Lyon Street Strathfield		Х	Won	3,438	
Total				\$612,612	\$91,330
Legal Services					
Environment Enforcement				8,942	265,242
Legal Advice - Miscellaneous Matters				34,686	13,815
Legal Advice - Council Contractual Obligations				101,817	3,79
Debt Recovery Actions				34,855	51,414
Voluntary Planning Agreements				12,454	6,249
Total				\$192,754	\$340,51

Council uses the services of a debt collection agency for the collection of overdue rates and charges and sundry debtor accounts. As a result of this service, some legal proceedings are instigated. The cost of this service amounted to \$34,327 for the period 2018–2019, of which the majority is recoverable from the debtor.

Legal expense category	Amount Paid	Amount Received
Planning and Building	612,612	91,330
Debt recovery	34,855	51,414
Other	157,899	289,103
Total	\$805,365	\$431,847
Grand total	\$1,610,731	\$863,694

Government Information (Public Access) Act

Clause 8A: Details of the review carried out by the agency under section 7 (3) of the Act during the reporting year and the details of any information made publicly available by the agency as a result of the review.

Reviews carried out by the agency

Information made publicly available by the agency

Clause 8B: The total number of access applications received by the agency during the reporting year (including withdrawn applications but not including invalid applications)

Total number of applications received

Clause 8C: The total number of access applications received by the agency during the reporting year that the agency refused either wholly or partly, because the application was for the disclosure of information referred to in Schedule 1 to the Act (information for which there is conclusive presumption of overriding public interest against disclosure)

Number of Applications Refused - wholly

Number of Applications Refused - partly

Total

none

none

39

% OF TOTAL	NUMBER
0%	0
0%	0
0%	0

TYPE OF APPLICANT	ACCESS GRANTED	ACCESS GRANTED	ACCESS REFUSED IN	ACCESS INFORMATION USED IN NOT HELD	INF	REFUSE TO DEAL WITH	REFUSE TO CONFIRM/ DENY WHETHER	APPLICATION WITHDRAWN	TOTAL	% OF TOTAL
	IN FULL	IN PART	FULL		AVAILABLE	APPLICATION	INFORMATION IS HELD			
Media	0	0	0	0	0	0	0	0	0	0
Members of parliament	0	0	0	0	0	0	0	0	0	0
Private sector business	10	0	0	0	0	0	0	0	10	26%
Not for Profit organisations or community groups	0	0	0	0	0	0	0	0	0	0
Members of the public by legal representative	7	0	0	0	0	0	0	-	12	31%
Members of the public - other	17	0	0	0	0	0	0	0	17	44%
Total	38	0	0	0	0	0	0	-	39	100%
% of total	97%	%0	0%0	0%0	%0	0%0	0%	3%		

Number of applications by type of application and outcome * ä Table

TYPE OF APPLICANT	ACCESS GRANTED IN FULL	ACCESS GRANTED IN PART	ACCESS REFUSED IN FULL	INFORMATION INFORMATION NOT HELD ALREADY AVAILABLE	ALREADY ALREADY AVAILABLE	DEAL WITH APPLICATION	DENY WHETHER DENY WHETHER INFORMATION IS HELD	WITHDRAWN	2	TOTAL
Personal information applications	0	0	0	0	0	0	0	0	0	0
Other access applications	38	0	0	0	0	0	0	-	30	100%
Access applications that are partly personal	0	0	0	0	0	0	0	0	0	0
Total	38	0	0	0	0	0	0	-	39	100%
% of total	%26	%0	%0	%0	%0	%0	0%0	%0	3%	

4 to the Act) about the applicant 4 of Schedule defined in clause information (as A personal information application is an access application for personal (the applicant being an individual).

Table C: Invalid applications

REASON FOR INVALIDITY	NO OF APPLICATIONS	% OF TOTAL	
Application does not comply with formal requirements (section 41 of the Act)	2	100%	
Application is for excluded information of the agency (section 43 of the Act)	0	(
Application contravenes restraint order (section 110 of the Act)	0	(
Total number of invalid applications received	2		
Invalid applications that subsequently became valid applications	1	50%	
able D: Conclusive presumption of overriding public interest aga f Act	inst disclosure: matters listed	l in Schedule 1	
MATTERS LISTED IN SCHEDULE 1 OF ACT	NUMBER OF TIMES CONSIDERATION USED	% OF TOTAI	
Overriding secrecy laws	0	(
Cabinet information	0	(
Executive Council information	0		
Contempt	0		
Legal professional privilege	0		
Excluded information	0		
Documents affecting law and public safety	0		
Fransport safety	0		
Adoption	0		
Care and Protection of children	0		
Ministerial code of conduct	0		
Aboriginal and environmental heritage	0		
Privilege generally – Sch.1(5A)	0		
Information provided to High Risk Offenders Assessment Committee	0		
	0		
able E: Other public interest considerations against disclosure: n MATTERS LISTED IN TABLE TO SECTION 14 OF ACT	NUMBER OF TIMES	% OF TOTA	
	CONSIDERATION USED		
Responsible and effective government	0		
_aw enforcement and security	0		
ndividual rights, judicial processes and natural justice	0		
Business interests of agencies and other persons	0		
Environment, culture, economy and general matters	0		
Secrecy provisions	0		
Exempt documents under interstate Freedom of Information legislation	0		

Table A: Number of applications by type of applicant and outcome

Table F: Timeliness

MATTERS LISTED IN TABLE TO SECTION 14 OF ACT	NUMBER OF APPLICATIONS	% OF TOTAL
Decided within the statutory timeframe (20 days plus any extensions)	36	95%
Decided after 35 days (by agreement with applicant)	0	0
Not decided within time (deemed refusal)	2	5%
Total	38	

Table G: Number of applications reviewed under Part 5 of the Act by type of review and outcome

	DECISION VARIED	DECISION UPHELD	TOTAL	% OF TOTAL
Internal review	0	0	0	0
Review by Information Commissioner	0	0	0	0
Internal review following recommendation under section 93 of Act	0	0	0	0
Review by NCAT	0	0	0	0
Total	0	0	0	
% of Total	0	0		

Table H: Applications for review under Part 5 of the Act by type of applicant

	NUMBER OF APPLICATIONS FOR REVIEW	% OF TOTAL
Applications by access applicants	0	0
Applications by persons to whom information the subject of access application relates (see section 54 of the Act)	0	0
Total	0	

Table I: Applications transferred to other agencies.

	NUMBER OF APPLICATIONS FOR REVIEW	% OF TOTAL
Agency-Initiated Transfers	0	0
Applicant - Initiated Transfers	0	0
Total	0	

Public Interest Disclosure

Council has a Public Interest Disclosure Policy in place. In 2018-2019 the policy was placed on the website, all staff were involved in Code of Conduct training and Public Interest Disclosure sessions were held for Councillors and Management.

Number of Public Interest Disclosures made by a public official Number of Public Interest Disclosures received:

Number of Public Interest Disclosures received primarily about
 Number of Public Interest Disclosures received primarily about
 Number of Public Interest Disclosures finalised

Equal Employment Opportunity Statement

During the period 2018-2019 Council commenced the review of the existing Equal Employment Opportunity Management Plan. Part of the review informed the Resourcing Strategy and development of the Workforce Plan. The revised plan is anticipated to come into effect during 2019-2020.

Compliance with, and effect of, Planning Agreements in force

ADDRESS	APPLICANT	STATUS OF THE VOLUNTARY PLANNING AGREEMENT	BENEFITS TO COUNCIL UNDER THE VOLUNTARY PLANNING AGREEMENT	IN ADDITION TO CONTRIBUTIONS MADE UNDER SECTION 7.12 OF THE EP&A ACT
26 Parnell Street, Strathfield	Seiner Pty Ltd	Executed	Monetary contribution to fund the open space and community facilities provision	Yes
12-14 Gloucester Avenue, Burwood	Springland Developments	Received	As above	Yes
4 George Street and 7 Deane Street, Burwood	Dean Street Holdings Pty Ltd	Received	As above	Yes
56-60 Burwood Road, Burwood	CVA Apartments Pty Ltd	Withdrawn	As above	Yes

	3
	3
t maladministration	1
t corrupt conduct	2
	3

Private swimming pool inspections

239 Private swimming pool inspections were carried out.

Companion Animals Statement

All pound data returns were lodged within the requirements of the Companion Animal Act.

All stray dogs are impounded and taken to the Enfield Veterinary Clinic which acts as Council's pound. The pound attempts to rehome all animals. Council has continued to ensure that the majority of dogs are rehomed. All companion animals released from Council's pound are de-sexed and microchipped prior to finding a new home.

All dog attacks were reported to the Office of Local Government as required. Burwood LGA recorded a low dog attack rate of 5 in 2018-2019. This low rate is due to proactive enforcement by Council officers with a focus on unleashed roaming dogs and park patrols. Council officers patrol all parks on a daily basis including off leash areas.

Currently Council has four off leash dog areas in the Burwood LGA located within Blair Park, Henley Park, Grant Park and Burwood Park.

Statutory reporting items with a Nil Return

In 2018-2019 Burwood Council had nothing to report against the following items:

- Overseas visits by Councillors and Staff
- Special rate variation funded activity
- Rates and charges written off during the year
- Environmental upgrade agreements
- Capital expenditure review
- Partnerships, co-operatives, joint ventures in which Council has a controlling interest
- External bodies with delegated functions
- Compliance with the Carers Recognition Act
- Work carried out on private land
- Recovery and threat abatement plans

Back to Contents

Burwood Council



council@burwood.nsw.gov.au burwood.nsw.gov.au

Burwood . Burwood Heights . Croydon . Croydon Park . Enfield . Strathfield